

## ORCID iDs in Czech Current Research Information Systems

Jan Dvořák, <a href="https://orcid.org/0000-0001-8985-152X">https://orcid.org/0000-0001-8985-152X</a>, <a href="mailto:jan.dvorak@ff.cuni.cz">jan.dvorak@ff.cuni.cz</a>

researcher, Institute of Information Studies and Librarianship, Charles University CRIS analyst, Computing and Information Centre, Czech Technical University Board member, euroCRIS member, WG RDM.CZ

### Outline

- ORCID iDs in the National CRIS
  - Summary figures
- ORCID iDs at institutions
  - Example: Czech Technical University
- Opportunities

#### The national context

- National CRIS since 1994:
  - Projects with public funding (CEP)
  - Results of research (RIV, since 1998)
  - Calls for proposals (VES, since 2000)
- Managed by the R&D&I Council
  - Advisory body to the Government
  - Operated by the Office of the Government

```
National CRISes in [FI], [SE], [NO],

[BE] (Flanders), [PT], [PL], [SK],

[HU], [SI], ...

Emerging in [FR], [NZ],

[DE] (Bundesländer level), [CR], ...
```

- ORCID iD field introduced in data collection year 2018 (optional)
- October 2020:
   The R&D&I Council issued a call to institutions to include ORCID iDs in their result records in RIV

### RIV/IS VaVal Data Feed

#### Researchers

- Publications & other research outputs reporting
- ORCID iD + possibly other researcher identifiers



#### Institutions

- Metadata collection
- Submission in the RIV
- Other internal & external reporting



#### **Funders**

Validation



#### RIV/IS VaVaI, the National CRIS

- Integration
- Presentation at https://www.isvavai.cz/riv

Results per researcher (4-year window):

Median = 3

75th Percentile = 9

90th Percentile = 20

Maximum = 553

Czech Academy of Sciences: 15K–16K records/year

Charles University: 11K–12K records/year

Masaryk University: 5K–7K records/year

Ministry of Education, Youth and Sports: 45K–48K records/year

Czech Science Foundation: 9K–11K records/year

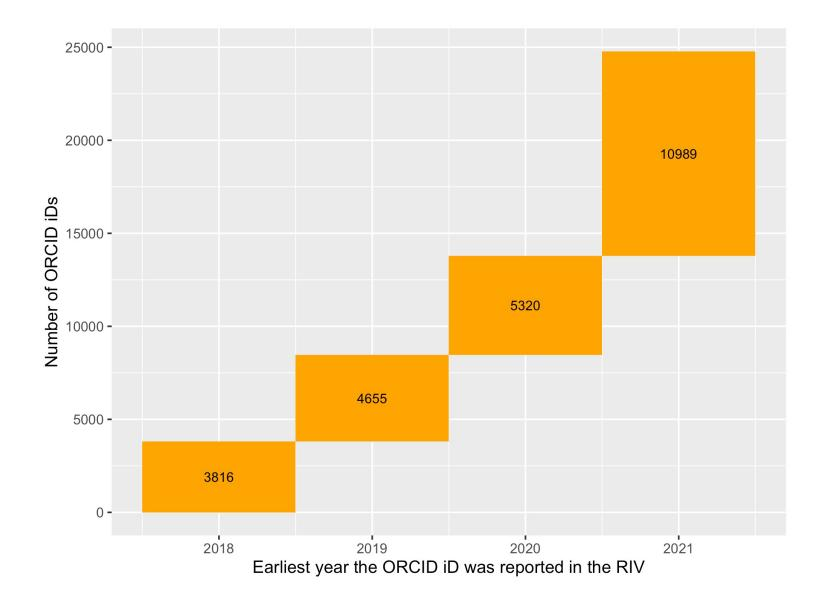
80K-85K records/year 55K-60K distinct results/year

#### ORCID iDs in RIV

ORCID iD field optional since collection year 2018, recommended since 2021 4 years of data now:

- 24,780 distinct ORCID iDs in IS VaVaI/RIV
  - 21,573 (=87%) were found in the 2020 ORCID Yearly Data Dump (documents ORCID as of 2020-08-31)
  - 3,207 (=13%) were created after that

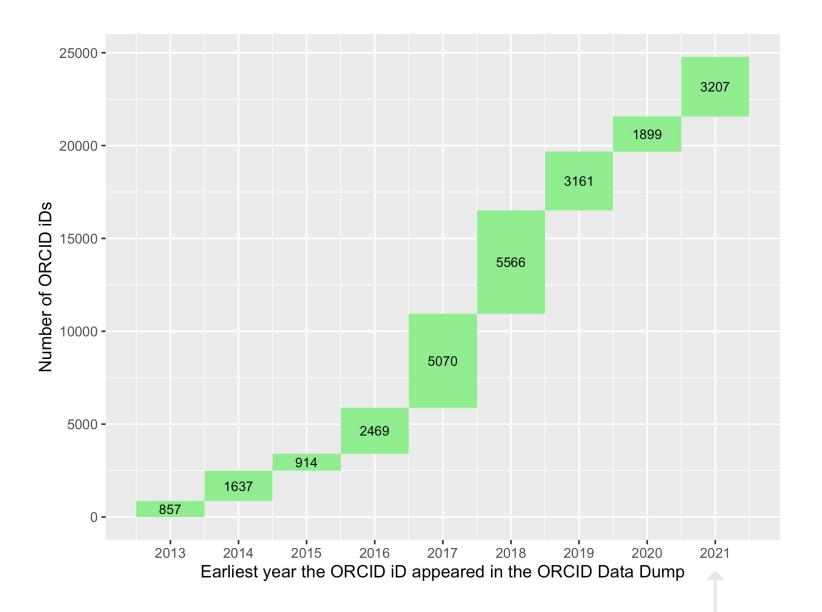
# When were these ORCID iDs first reported?



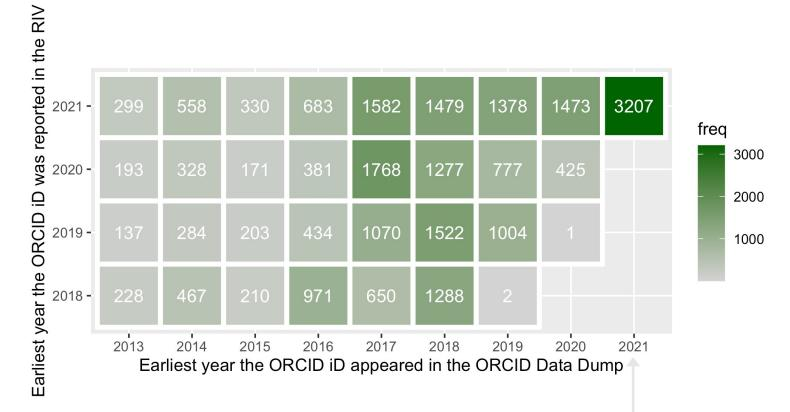
### Observation #1

ORCID adoption in Czechia, as seen in the national CRIS, is rising.

# When were these ORCID iDs created?



# When were the ORCID iDs reported vs created



In 2021:

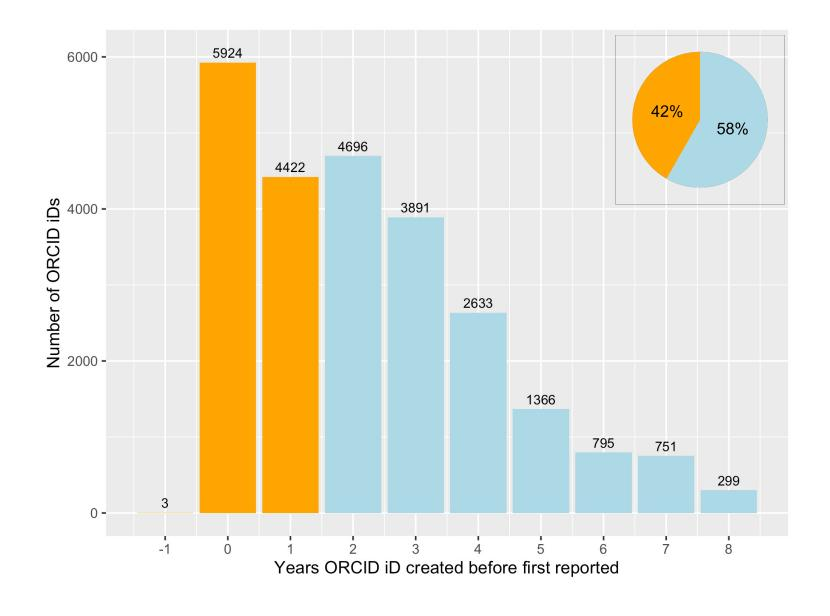
3,207 (=29%) newly created ORCID iDs

7,782 (=71%) pre-existing ones

(expected)

Difference in years between ORCID iD creation and first report in RIV

42% ORCID iDs
were reported in RIV
within one year
of their creation



#### Observation #2

Most the ORCID iDs reported in RIV were created more than a year before they were first reported

#### Possible reasons:

- Researchers learned about ORCID iD independently, and signed up
- Ways for researchers to communicate their ORCID iDs to their institutions are only emerging
- Researchers did not have enough support from their institutions
- Researchers did not see this as important enough

## What proportion of researchers have already reported their ORCID iDs in RIV?

We need to estimate the total number of researchers

RIV collects the national administrative IDs (birth number = rodné číslo)

- Citizens of the Czech Republic
- Persons with residence permit in the Czech Republic

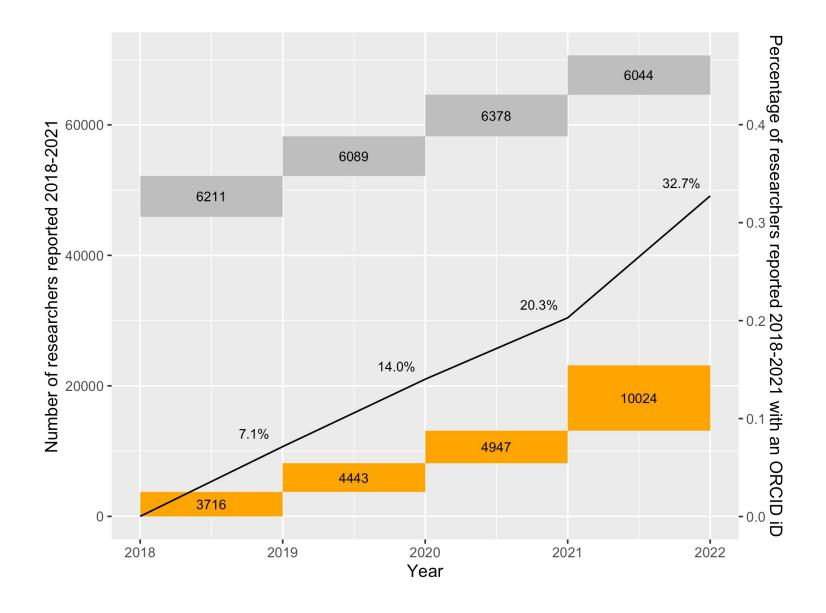
In RIV they get pseudonymized into a specific national "researcher id" (vědík)

Out of the 24,780 ORCID iDs in RIV 23,130 (=93%) occur together with the administrative ID

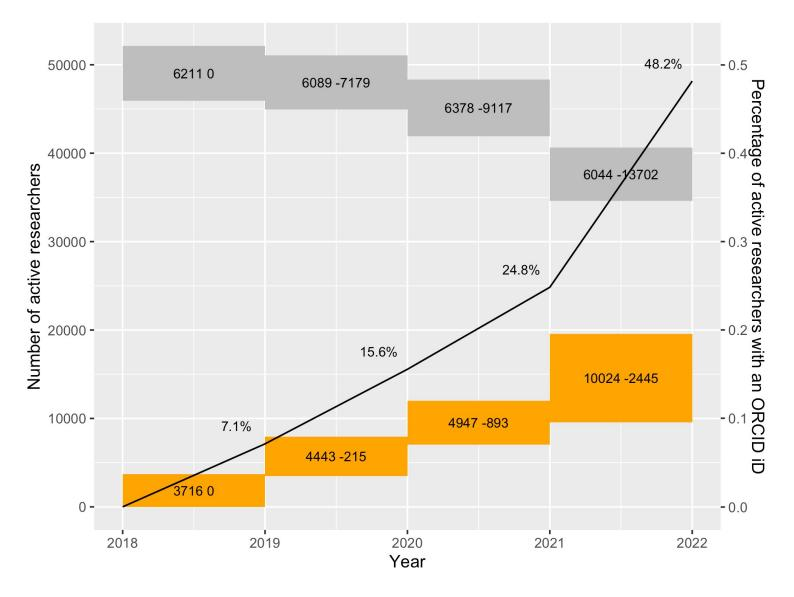
We'll limit our analysis to these ORCID iDs

More on counting researchers --> <u>ORCID iDs & Admin iDs</u> presented at PIDapalooza 2020

Proportion of researchers reported 2018–2021 with an ORCID iD



# Proportion of active\* researchers reported with an ORCID iD



Reason for the drop of the total number of researchers in 2021: researchers who either haven't published in 2020 or whose results have not been reported yet

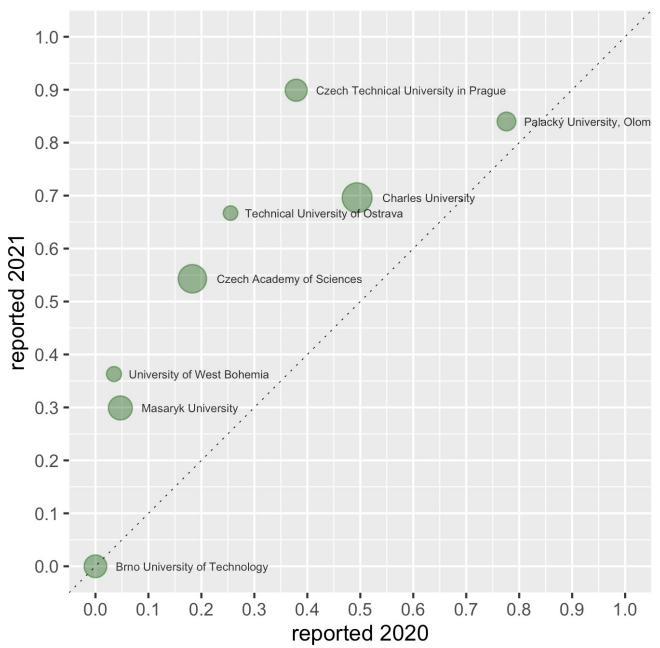
<sup>\*</sup> Active = reported on the particular year or both before and after that

#### Observation #3 & #4

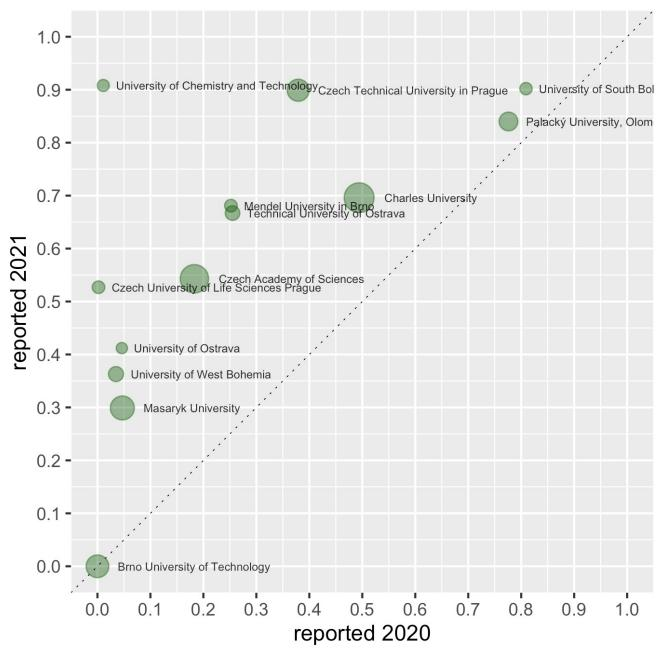
- In the 4-year window 2018–2021, results of <u>nearly a third of Czech researchers</u> (32.7%) were reported with an ORCID iD
- In 2021 alone, results of <u>nearly a half of Czech researchers</u> (48.2%) were reported with an ORCID iD
  - A radical increase of reported ORCID iDs following the R&D&I Councall
  - Some researchers haven't published in 2020 or these result have not been reported yet

## Institutions

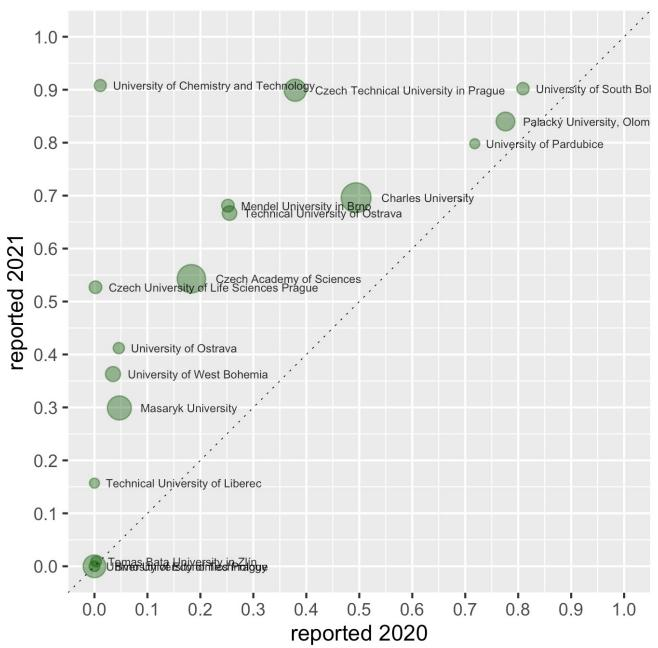
Change in proportions of active authors with ORCID iD in RIV (institutions with at least 3000 results reported over the two years)



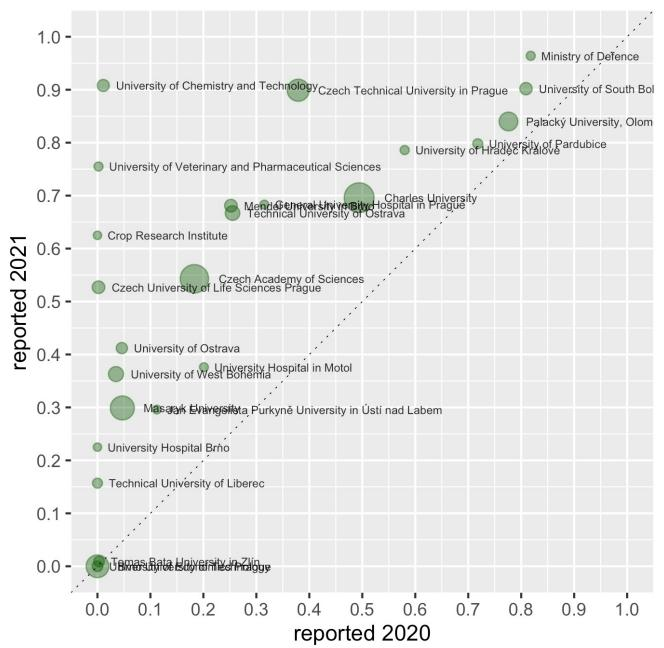
Change in proportions of active authors with ORCID iD in RIV (institutions with at least 2000 results reported over the two years)



Change in proportions of active authors with ORCID iD in RIV (institutions with at least 1500 results reported over the two years)



Change in proportions of active authors with ORCID iD in RIV (institutions with at least 1000 results reported over the two years)



## Practices

### Collecting ORCID iDs from the researchers

#### **Authenticated ORCID**

#### The user:

- Logs in to an internal system
- Is forwarded to the ORCID login page
- Logs in to ORCID
- Ticks the institution is trusted
- Goes back, ORCID reports back the user's ORCID iD to the calling page

Pro: reliable, scalable, automated

Con: requires an integration

#### **Internal Communication**

• Emailing, spreadsheets, db loading

Laborious, error-prone

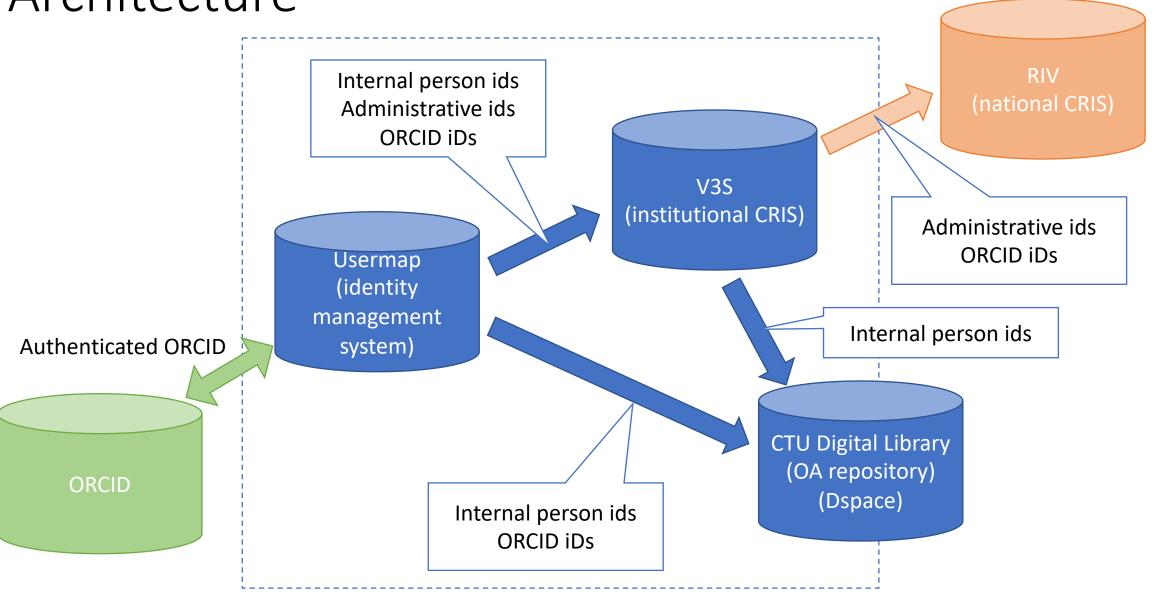
#### **Detached Guessing**

Googling for ORCID iDs

Very error-prone!

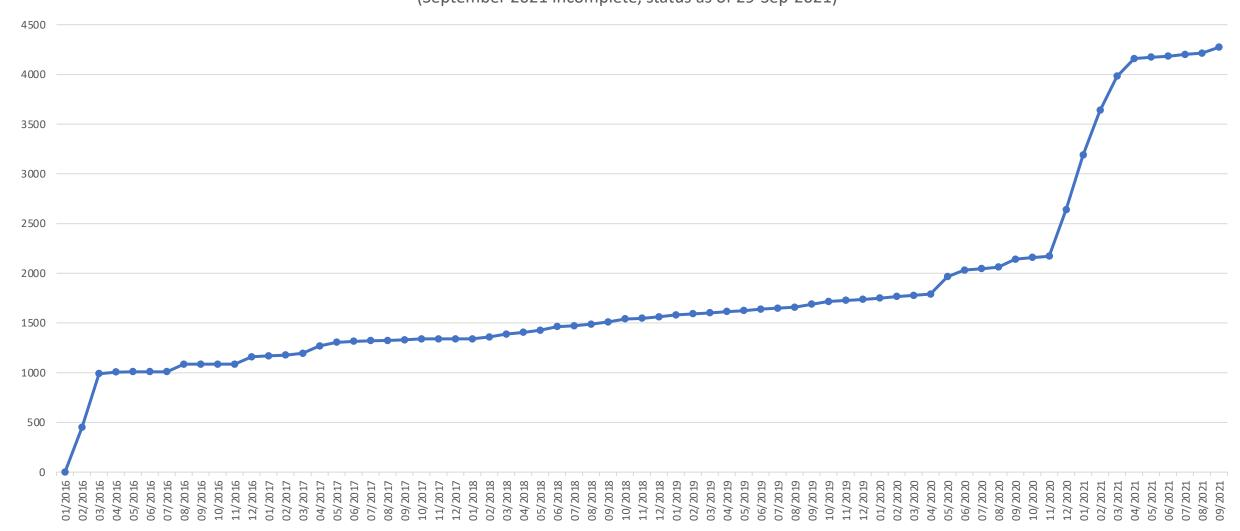
## Example: Czech Technical University

#### Architecture

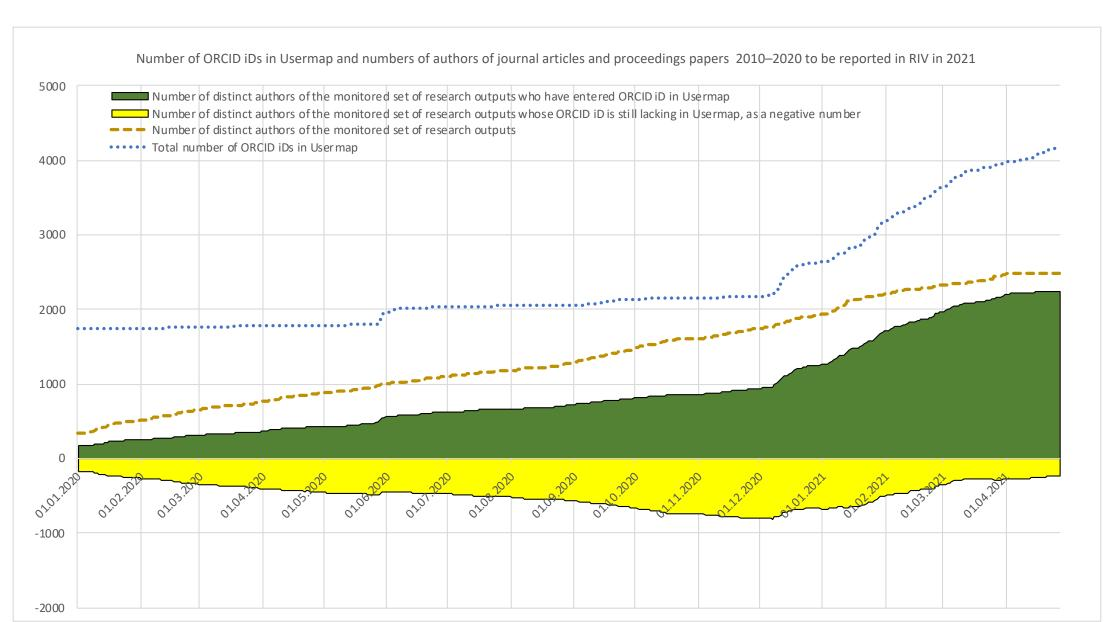


## CTU: ORCID member since 2015

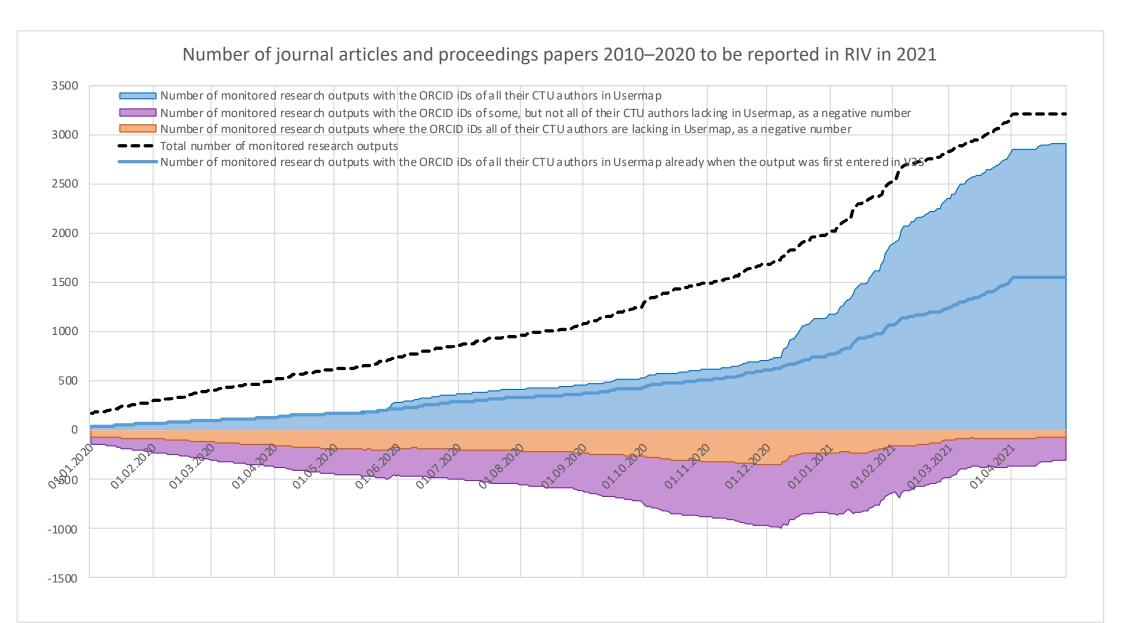
Number of ORCID iDs entered in Usermap by the end of the month (September 2021 incomplete, status as of 29-Sep-2021)



## Monitoring during the research output reporting



## Monitoring during the research output reporting



## Opportunities

To populate the ORCID records & keep them up-to-date

## Affiliation statements in ORCID records made by the institutions

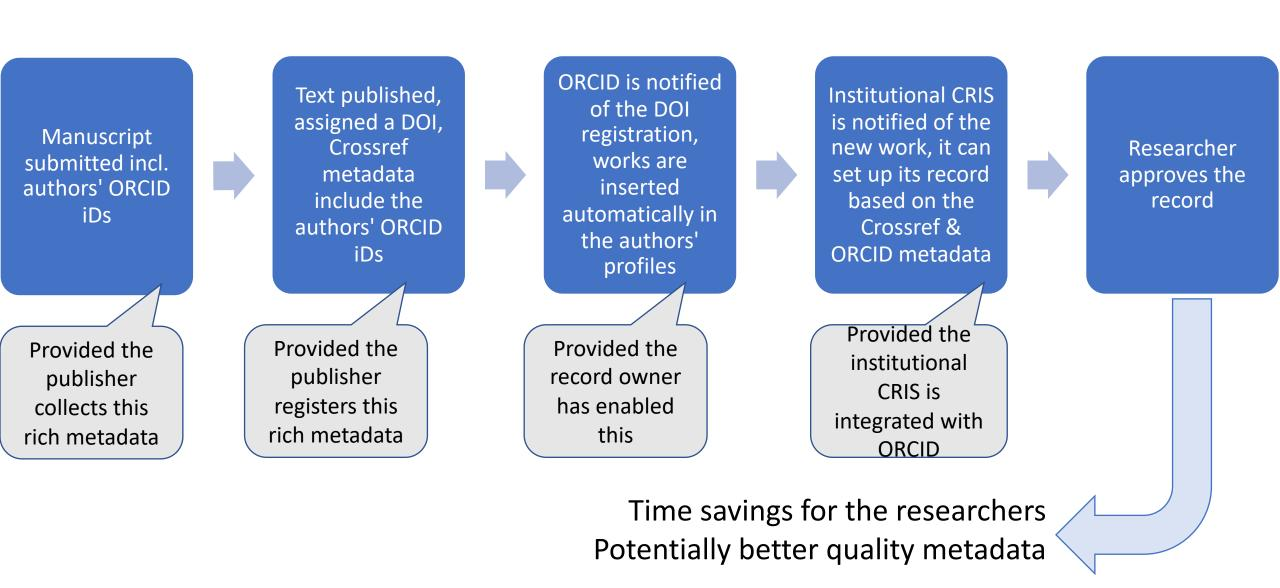
#### Why:

- Considered much more authoritative
- Uniform names of the institution + its units

#### **Options:**

- Identity management system through the ORCID API (preferred)
- Affiliation Manager (by ORCID: only offered to Consortium members)

## Researchers, set up Crossref Auto-update!



## Institutions to push past publications to their researchers' ORCID records

 With an integration, the institutional CRIS can push publication metadata to the ORCID records of their researchers

#### Alternative:

- Researchers can feed their publications to their ORCID records from Web of Science and Scopus
- Also trusted librarians can do that on behalf of the researchers

## Using ORCID iDs to support academic hiring

The candidate's ORCID record may help:

- How does the candidate's expertise fits that of your team?
- Verify the claims in the candidate's CV
- Any previous collaborations?

## Other related topics

Funders. Research infrastructures. Collaborations between Czech institutions. Multiple affiliations. Data quality. Researchers' trust. Handling researcher mobility.

#### Conclusions

- ORCID adoption in CZ is rising
- Most researchers had their ORCID records already, but getting the ORCID iDs up to the national CRIS is still non-trivial at some institutions
- Both institutions and researchers would benefit from integrations of institutional systems with ORCID:
  - 1. To make authoritative affiliation statements in ORCID records
  - 2. To harvest information about new publications from ORCID records
  - 3. To populate ORCID records with past publications